

# BBVA: Strong fundamentals and improving operating trends

Jaime Sáenz de Tejada, Chief Financial Officer

#### Disclaimer

This document is only provided for information purposes and does not constitute, nor must it be interpreted as, an offer to sell or exchange or acquire, or an invitation for offers to buy securities issued by any of the aforementioned companies. Any decision to buy or invest in securities in relation to a specific issue must be made solely and exclusively on the basis of the information set out in the pertinent prospectus filed by the company in relation to such specific issue. Nobody who becomes aware of the information contained in this report must regard it as definitive, because it is subject to changes and modifications

This document contains or may contain forward looking statements (in the usual meaning and within the meaning of the US Private Securities Litigation Act of 1995) regarding intentions, expectations or projections of BBVA or of its management on the date thereof, that refer to miscellaneous aspects, including projections about the future earnings of the business. The statements contained herein are based on our current projections, although the said earnings may be substantially modified in the future by certain risks, uncertainty and other factors relevant that may cause the results or final decisions to differ from such intentions, projections or estimates. These factors include, without limitation, (1) the market situation, macroeconomic factors, regulatory, political or government guidelines, (2) domestic and international stock market movements, exchange rates and interest rates, (3) competitive pressures, (4) technological changes, (5) alterations in the financial situation, creditworthiness or solvency of our customers, debtors or counterparts. These factors could condition and result in actual events differing from the information and intentions stated, projected or forecast in this document and other past or future documents. BBVA does not undertake to publicly revise the contents of this or any other document, either if the events are not exactly as described herein, or if such events lead to changes in the information of this document.

This document may contain summarised information or information that has not been audited, as well as information relative to solvency produced with criteria that are still subject to definitive CRR regulatory interpretation, and its recipients are invited to consult the documentation and public information filed by BBVA with stock market supervisory bodies, in particular, the prospectuses and periodical information filed with the Spanish Securities Exchange Commission (CNMV) and the Annual Report on form 20-F and information on form 6-K that are disclosed to the US Securities and Exchange Commission.

Distribution of this document in other jurisdictions may be prohibited, and recipients into whose possession this document comes shall be solely responsible for informing themselves about, and observing any such restrictions. By accepting this document you agree to be bound by the foregoing Restrictions.

#### Contents

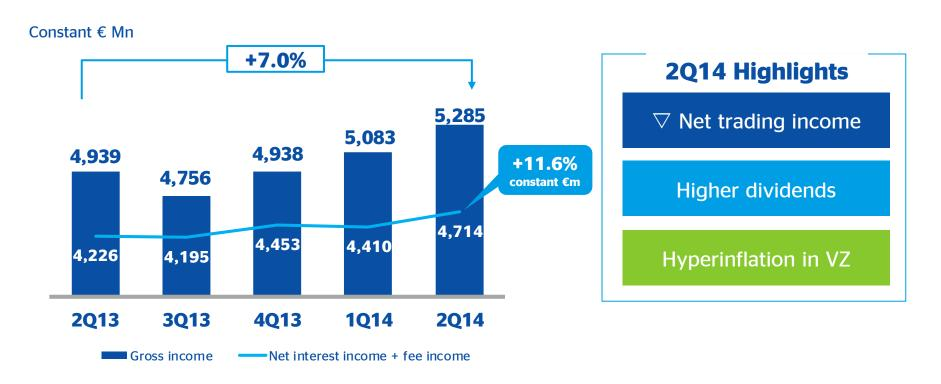
## **1** BBVA Group

2 Business areas

3 Conclusions

## **Earnings:** positive trend in recurring revenue ...





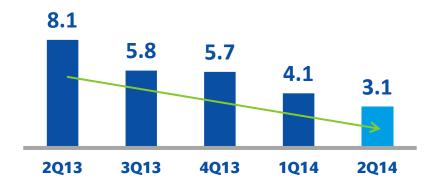
### ... rising faster than **costs** ...

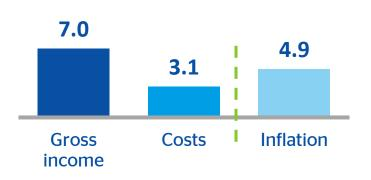


Excluding FX effect

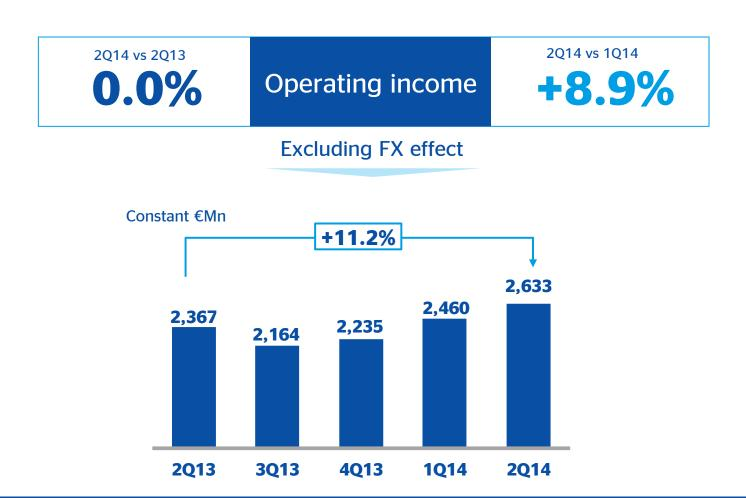
Costs
YoY change, constant € Mn
(%)

Gross income vs costs 2Q14 vs 2Q13, constant € Mn (%)






### ... and boosting operating income



Maintaining leadership position in terms of profitability

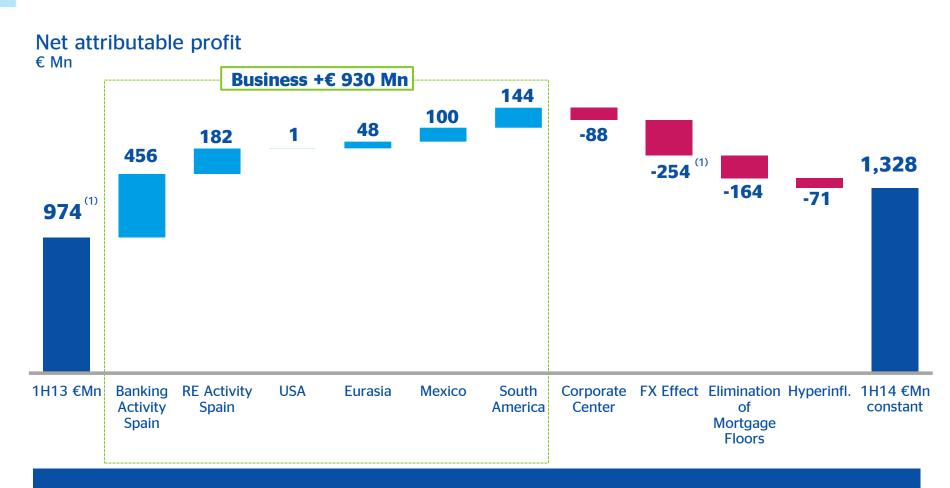
### Lower loan-loss and real estate **provisions**

Loan-loss + real estate provisions BBVA Group € Mn



Consolidating the improvement in cost of risk

### Net attributable profit growing in all business units

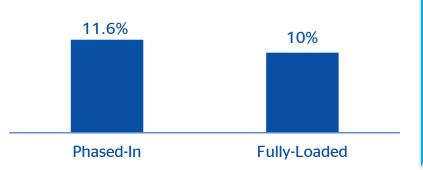


Elimination of mortgage floors and FX impacts less meaningful in 2H14

### Comfortable Capital position

#### **Capital**

BIS III Core Capital ratios (%)
June 2014



Significant buffers (1) for the European stress test (June 2014):

• Base Scenario: €12.1 Bn

• Adverse Scenario: €20.5 Bn

#### Leverage

High leverage ratio combined with a high density (high RWAs / Total assets)

5.8%

BIS III fully loaded June 2014

#### **Regulatory Issuance Activity**



★ € 1.5 Bn Tier 2 debt (45 bp)

<sup>(1)</sup> These buffers are calculated by simply deducting, from June 2014 phased-in ratio, the base case scenario requirement (8%) and the adverse scenario requirement (5.5%). No output from the AQR or the stress test is considered in the calculation.

Contents

1 BBVA Group

**2** Business areas

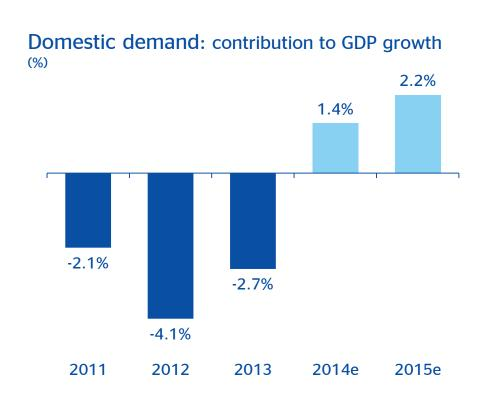
3 Conclusions



### **Spain:** recovery process accelerating

#### **Main levers**

- ✓ GDP forecast revised upwards to 1.3% and 2.3% both for 2014 and for 2015
- ✓ Private domestic demand to be the main growth driver in the short run
- ✓ Strong export growth to continue, but net exports flattening as imports grow



Recovery in internal demand is the determining factor for new loan production growth



## **BBVA Spain**: signs of recovery in a context of continued deleveraging

Gross Loans evolution
Banking activity + RE
(€ Bn)



Deleveraging slowing down

New credit flow starting to grow but not enough to compensate maturities

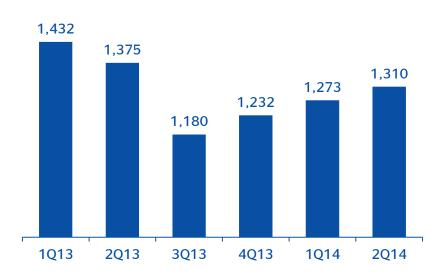
SME flows should pick up in 2H2014 and through 2015

Residential mortgages likely to continue deleveraging in 2015

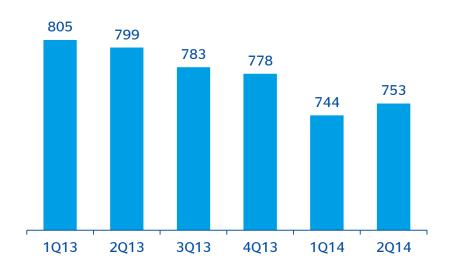


#### Cost control and improving core revenues

## Core Revenues NII + Fees (€ Mn) Banking activity + RE



## Operating expenses (€ Mn) Banking activity + RE



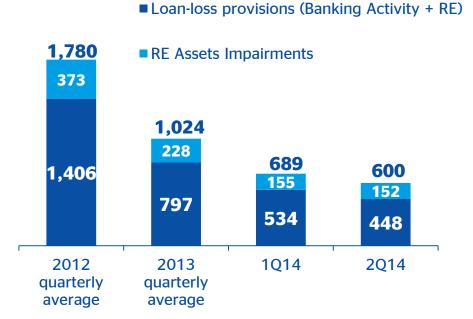
- Deposit cost reduction is the main driver behind the NII improvement
- New loan production should be the driver of NII growth starting in 2015, with mix changing towards more profitable segments
- Continued cost cutting efforts to optimize the operating structure



#### Provisions continue to come down ...

Evolution of total provisions and RE assets impairments € Mn

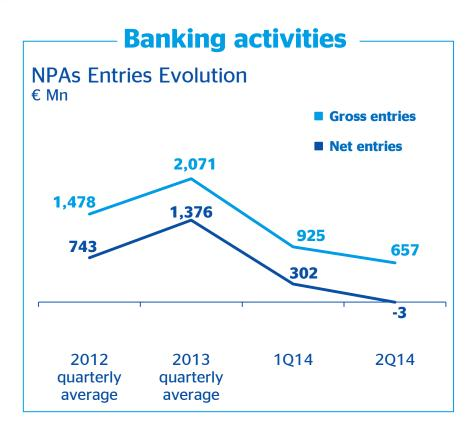
Cost of Risk YTD
Banking activity + RE
(%)

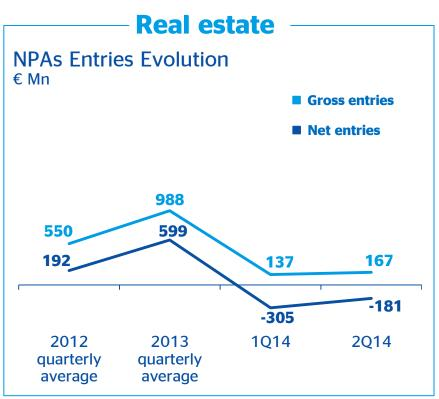






## ... as a result of improving asset quality





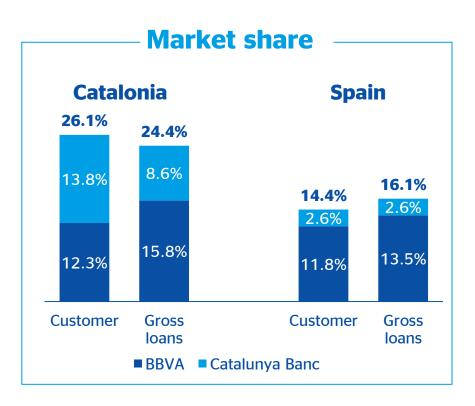
Normalization of provisions should continue following the reduction of gross entries



## **Catalunya Banc:** a profitable and low risk acquisition

#### **Key transaction terms**

- Acquisition of a cleaned-up institution with a strong customer franchise
- ✓ Doubling market share in Catalonia and improving market share in Spain
- Attractive returns with manageable capital impacts:
  - €300 Mn average annual contribution to net attributable profit from 2018 (15% ROIC)
  - Capital impact of 55 bps (BIS 3 phasedin) (self-funded)



#### Gaining 1.5 million customers at the turning point of the cycle



## **USA**: economic fundamentals are improving





Preliminary data show a very positive 2Q (QoQ GDP Growth 4.2%)

**BBVA Compass footprint:** Solid internal demand and recovery of public expending and RE market

**GDP expected to grow faster** than the whole US (2014e at 3.3%)

Positive dynamics supporting tapering process



## **BBVA USA:** focusing on growth

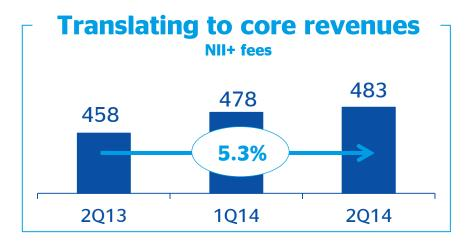
#### **Focus on new business**

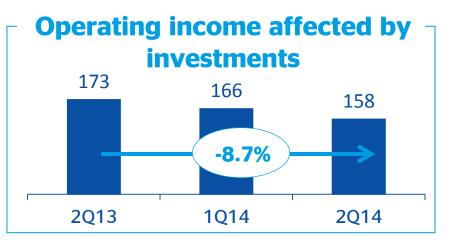
Strong performance in Consumer and Commercial & Industrial loans

New Ioan production offices

Simple acquisition







- The challenge is to continue to grow while keeping costs under control
- Positive interest rate sensitivity

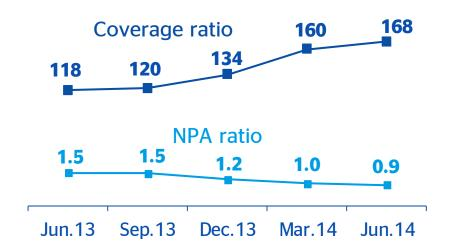
Note: Consolidated figures in Constant € Mn.

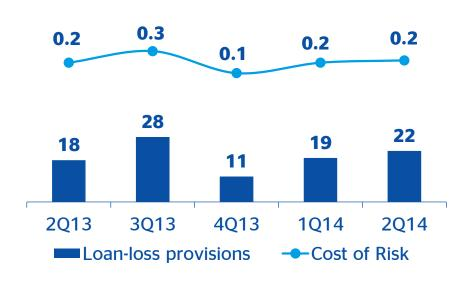


### Good asset quality performance continues

NPA and coverage ratios (%)

Loan-loss provisions and cost of risk (Constant € Mn, %)



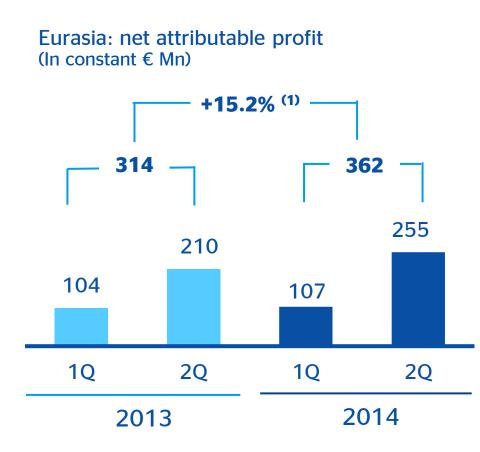




## Eurasia: a source of earnings growth

#### **Main highlights 1H14**

- ✓ CNCB dividend of €139 Mn
- ✓ Improving commercial dynamics in Rest of Europe
- ✓ Provisions declining
- ✓ Positive FX trends YTD





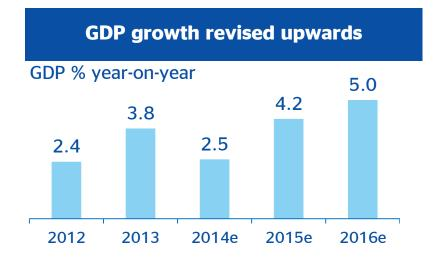
## Strong performance in **Turkey**

#### **Turkey: highlights**

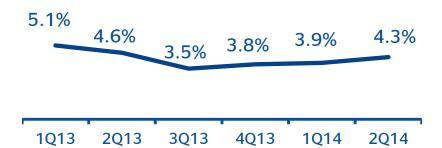
- Current account deficit improving
- √ 175bp rate cuts in 3 months
- Reduced domestic uncertainty, but geopolitical risks remain

#### **Garanti: better outlook**

- Lending growth accelerating in key segments (1)
- Higher than expected decline in funding costs
- ✓ Strong fee performance
- ✓ Lower loan-loss provisions vs 2013



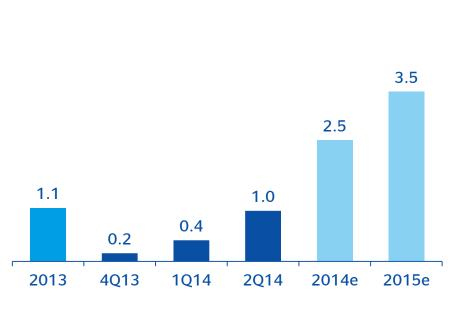
#### **Quarterly NIM improving**

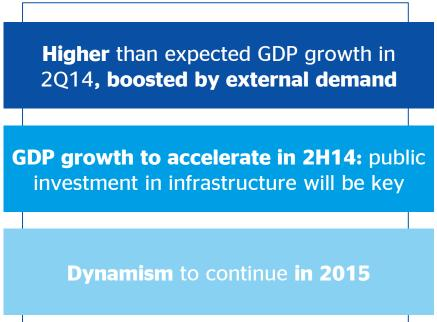




## **Mexico**: The economy is finally starting to grow



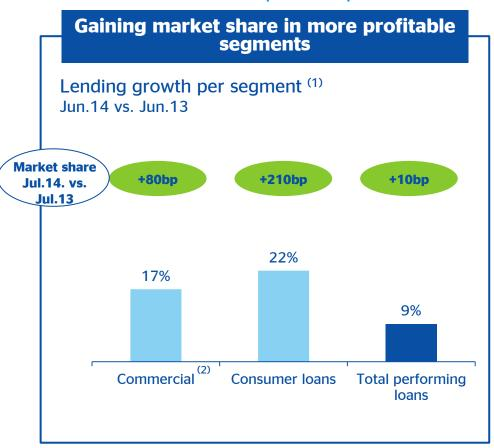


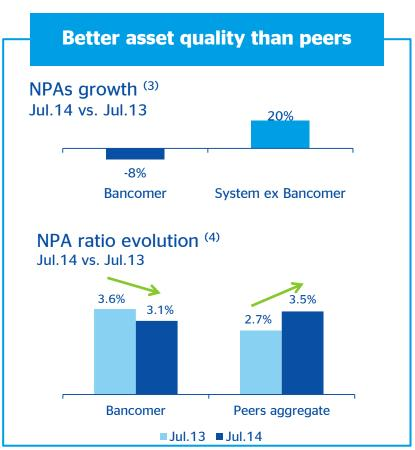


Structural reforms and US recovery supporting growth in the medium term



# **BBVA Bancomer**: Lending growth, maintaining sound asset quality

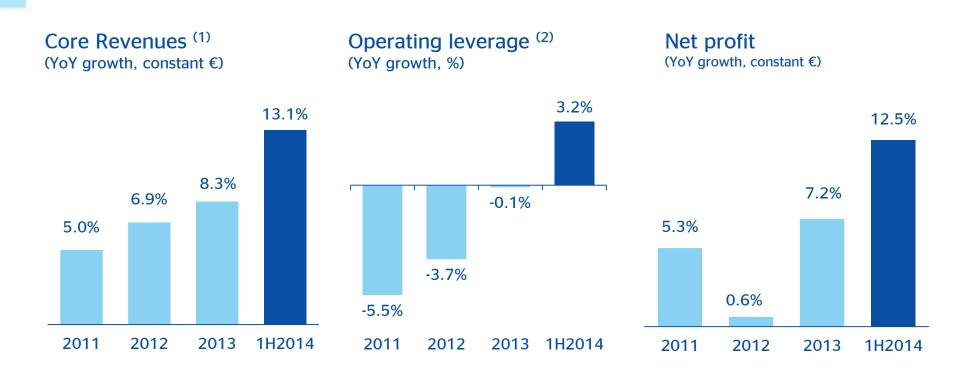




#### Risk premium to remain stable at around 350 bps



## Improving P&L dynamics

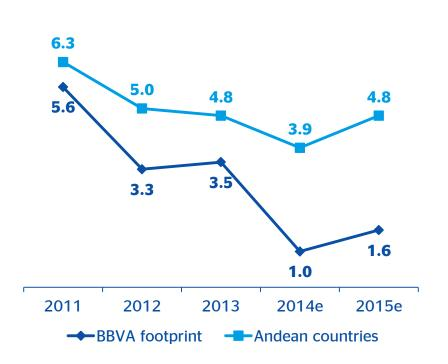


- Excellent price management compensating interest rate cuts
- We keep on investing for the future: \$3.5 Bn plan for 2013-16, focused on technology and infrastructure



# **S.America:** progressive convergence to the region's growth potential after a weaker than expected 1H14

GDP growth in BBVA's footprint



In 1H14, slower GDP growth than in 2013 and also vs. expectations

Acceleration expected from 3Q14 thanks to the improvement of the global economy and higher public investment

Increasing differentiation, with the Andean countries as the growth engine of the region

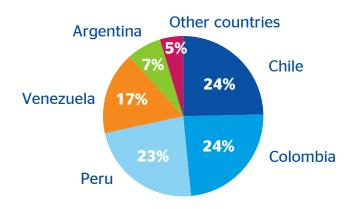


#### **BBVA S. America**: A well diversified footprint

Business activity
(YoY growth, in constant €)

**Lending** +24.3%

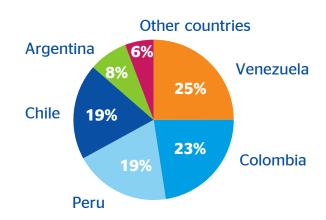
Loans under management breakdown (%, June 2014)



Customer Deposits

+24.1%

Customer deposits breakdown (%, June 2014)

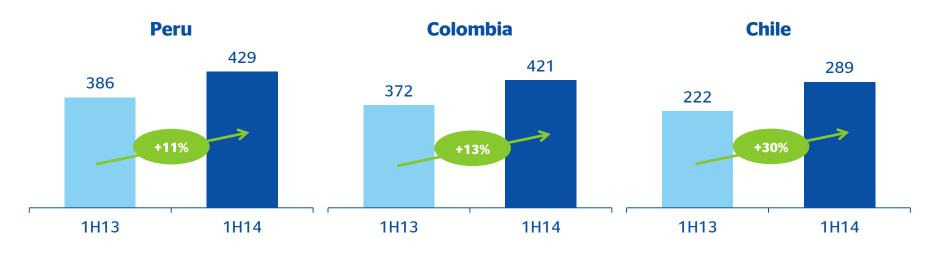


11% market share at a regional level in both loans and deposits



# Strong performance of the Andean region, the main growth lever going forward

Core revenues evolution (1) (In constant € Mn)

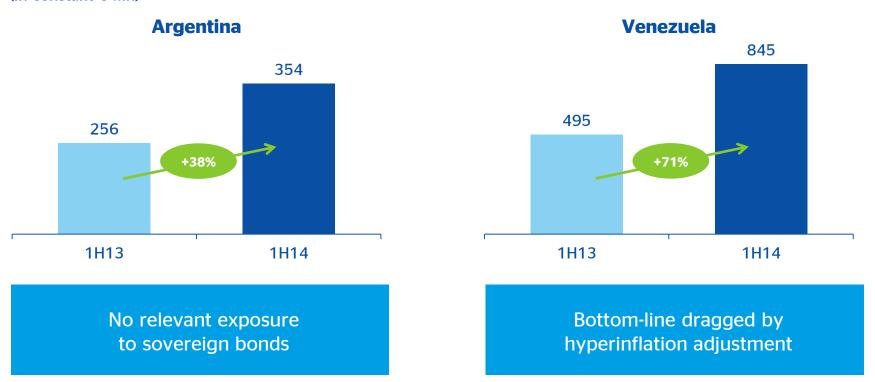


- Strong competitive position:23% loans market share
- Franchise oriented to commercial and mortgages
- High growth in every segment, driving strong NII performance
- Cost growth impacted by the execution of investment plans
- Continued high loan growth in retail and recovery in commercial
- Positive P&L dynamics boosting bottom-line growth



# Argentina & Venezuela: resilient performance in local currency despite uncertainties

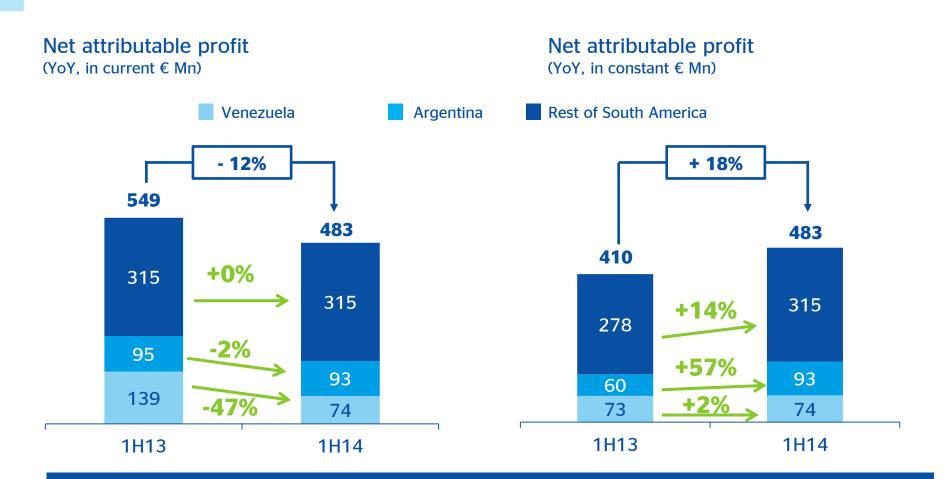
Core revenues evolution (1) (In constant € Mn)



Affected by FX deterioration in 2014 at a consolidated level



## In sum, earnings resilience thanks to diversification



Dynamism of the Andean countries to drive P&L growth going forward

#### Contents

1 BBVA Group

2 Business areas

## **3** Conclusions

## Strong fundamentals and improving operating trends

**Positive operating jaws** driving operating income

#### **Provisions continue normalizing**

Net attributable **profit growing in all business units** 

**Comfortable capital position,** offering significant buffers for the European stress test



# BBVA: Strong fundamentals and improving operating trends

Jaime Sáenz de Tejada, Chief Financial Officer